#### FEEDBACK REPORT 2023 – 2024

Athawale College of Social Work, Bhandara conducted a comprehensive feedback survey for the academic session 2023–2024. This initiative was undertaken to assess the quality of education and the overall learning experience of students enrolled in the Bachelor of Social Work (BSW) and Master of Social Work (MSW) programs.

The feedback process aimed to evaluate multiple aspects of teaching effectiveness, including subject knowledge, communication skills, teaching methodologies, and student engagement. By collecting input directly from students, the college sought to identify both strengths and areas requiring improvement to enhance the overall academic environment.

The active participation of students in the feedback process reflects their commitment to the institution's growth and their dedication to academic excellence. The insights gathered will serve as a foundation for implementing constructive changes, ensuring that the college continues to provide a high standard of education and fosters a supportive learning environment.

Through this feedback mechanism, Athawale College reaffirms its dedication to continuous improvement and its mission of empowering students with the skills and knowledge essential for their professional and personal growth.

#### Athawale College of Social Work, Station Road, Bhandara Feedback from Students Questionnaire No. 1

#### B.S.W. - II Sem. 2023-24

Programme: BSW Semester/Term/Year

Department: SOCIAL WORK

Students are required to rate the courses in the following attributes using the 4-point scale shown. The format given is for one course. Do the same for other courses on separate page.



Sr. No.	Parameters	A	В	С	D
		Very Good	Good	Satisfactory	Unsatisfactory
1	Depth of the Course content including project	05	30	03	00
	work if any	(13.16%)	(78.95%)	(07.89%)	
2	Extent of coverage of course	07	29	02	00
		(18.42%)	(76.32%)	(05.26%)	
3	Applicability/ relevance to real life situations	04	32	02	00
		(10.52%)	(84.22%)	(05.26%)	
4	Learning value (in terms of knowledge,	05	29	04	00
	concepts, manual, skills, analytical abilities and broadening perspectives)	(13.16%)	(76.32%)	(10.52%)	
5	Clarity and relevance of textual reading	03	31	04	00
	material	(07.90%)	(81.58%)	(10.52%)	
6	Relevance of additional source material	06	29	03	00
	(Library)	(15.79%)	(76.32%)	(07.89%)	
7	Extent of effort required by students	05	29	04	00
	-	(13.16%)	(76.32%)	(10.52%)	
8	Overall rating	04	30	04	00
	-	(10.54%)	(78.94%)	(10.52%)	

#### Feedback from Analysis Ouestionnaire N0.1

#### B.S.W.-II Sem. 2023-24

- 1) It is clear from the above table that majority of the respondents 30 (i.e. 78.95%) are good from the course content including project work.
- 2) It is clear from the above table that majority of the respondents 29 (i.e. 76.32%) are saying that extent of coverage of course is good.
- 3) It is clear that the above table that majority of the respondents 32 (i.e. 84.22%) students are good about the course applicability/relevance to real life situation
- 4) It is clear from the above table that majority of the respondents 29 (i.e. 76.32%) are saying that the course learning value is good.
- 5) It is clear from the above table that majority of the respondents 31 (i.e. 81.58%) saying that the course clarity and relevance of textual reading material is good.
- 6) It is clear from the above table that majority of the respondents 29 (i.e. 76.32%) saying that the course relevance of of additional source material (Library) is good.
- 7) It is clear from the above table that majority of the respondents 29 (i.e. 76.32%) are saying that the extent of the effort required by student's is good.
- 8) It is clear from the above table that majority of the respondents 30 (i.e. 78.94%) the students saying that the course aurally raiding is good.

B.S.W. - II Sem. 2023-24

Department SOCIAL WORK Semester/Term/Year

Please rate the teacher on the following attributes using the 4-point scale shown.

:



Sr. No.	Parameters	A Very Good	B Good	C Satisfactory	D Unsatisfactory
1	Knowledge base of the teacher (as perceived by you)	07 (18.41%)	27 (71.05%)	04 (10.24%)	00
2	Communication Skills (in terms of articulation and comprehensibility)	04 (10.53%)	29 (76.32%)	05 (13.15%)	00
3	Sincerity/Commitment of the teacher	05 (13.16%)	30 (78.95%)	03 (07.89%)	00
4	Interest generated by the teacher	03 (07.89%)	31 (81.58%)	04 (10.53%)	00
5	Ability to integrate course material with environment/ other issues, to provide a broader perspective	06 (15.79%)	26 (68.43%)	06 (15.78)	00
6	Ability to integrate content with other courses	07 (18.43%)	28 (73.68%)	03 (07.89%)	00
7	Accessibility of the teacher in and out of the class (includes availability of the teacher to motivate further study and discussion outside class)	05 (13.16%)	31 (81.58%)	02 (05.26%)	00
8	Ability to design quizzes/ Tests/ assignments/ examinations and projects to evaluate students understanding of the course	06 (15.79%)	29 (76.32%)	03 (07.89%)	00
9	Provision of sufficient time for feedback	04 (10.53%)	30 (78.95%)	04 (10.52%)	00
10	Overall rating	05 (13.16%)	30 (78.95%)	03 (07.89%)	00

- 1) It is clear from the above table that majority of the respondents 27 (i.e. 71.05%) are saying that the knowledge base of the teacher is good.
- 2) It is clear from the above table that majority of the respondents 29 (i.e. 76.32%) are saying the communication skills is good.
- 3) It is clear from the above table that majority of the respondents 30 (i.e. 78.95%) are saying that the sincerity/commitment of the teacher is good.
- 4) It is clear from the above table that majority of the respondents 31 (i.e. 81.58%) are saying that the interest generated by the teacher is good.
- 5) It is clear from the above table that majority of the respondents 26 (i.e. 68.43%) are saying that the ability to integrate course material with environment/ other issues to provide a broader perspective is good.
- 6) It is clear from the above table that majority of the respondents 28 (i.e. 73.68%) are saying that the Ability to integrate content with other courses is good.
- 7) It is clear from the above table that majority of the respondents 31 (i.e. 81.58%) are saying that the Accessibility of the teacher in and out of the class is good.
- 8) It is clear from the above table that majority of the respondents 29 (i.e. 76.32%) are saying that the ability to design quizzes/tests / assignment/ examination and project to evaluate students understanding of the course is good.
- 9) It is clear from the above table that majority of the respondents 30 (i.e. 78.95%) are saying that the provision of sufficient time for feedback is good.
- 10) It is clear from the above table that majority of the respondents 30 (i.e. 78.95%) are saying the overall rating is good.

#### Answer Result B.S.W. - II Sem. 2023-24

# **Student's overall Evaluation of the programme and Teaching** (To be filled only after, the course results are declared)

Department: SOCIAL WORK Course

Teacher: Year

Que. No.	Question	Option & Respondents	Percentage
1.	The syllabus of each course was.	a) adequate - 29	76.32%
		b) inadequate - 04	10.52%
		c) challenging - 05	13.16%
		d) dull - 00	00%
		Total: 38	100%
2.	Background for benefiting for the course was.	a) more than adequate - 06	15.78%
		b) adequate - 31	81.58%
		c) inadequate - 00	00%
		d) cannot say - 01	02.64%
		Total: 38	100%
3.	Was the course easy or difficult to understand?	a) easy - 28	73.68%
	,	b) manageable - 09	23.68%
		c) difficult - 00	00%
		d) very difficult - 01	02.64%
		Total: 38	100%
4.	How much of the cyllabus was govered in the	a) 85 to 100% - 29	76.32%
4.	How much of the syllabus was covered in the		
	class?	b) 70 to 85% - 05	13.16%
		c) 55 to 70% - 02	05.26%
		d) less than 55% - 02	05.26%
		Total: 38	100%
5.	What is your opinion about the library material	a) more than adequate - 08	21.06%
	and facilities for the course?	b) adequate - 28	73.68%
		c) inadequate - 02	05.26%
		d) very poor - 00	00%
		Total: 38	100%
6.	To what extent were you able to get material for	a) Easily - 29	76.32%
0.	the prescribed reading?	b) with some difficulty- 04	10.52%
	the prescribed reading.	c) not available at all - 00	00%
		d) with great difficulty- 05	13.16%
			100%
7.	How well did the teacher prepare for the classes?	a) thoroughly - 27	71.06%
		b) satisfactorily - 05	13.16%
		c) poorly - 02	05.26%
		d) indifferently - 04	10.52%
		Total: 38	100%
8.	How well was the teacher able to communicate?	a) always effective - 28	73.69%
		b) sometimes effective- 06	15.79%
		c) just satisfactorily - 04	10.52%
		d) generally ineffective- 00	00%
		Total: 38	100%
9.	How far the teacher encourages student	a) mostly yes - 27	71.06%
7.	participation in class?	b) sometimes - 03	07.89%
	participation in class:	c) not at all -02	05.26%
		d) always - 06	15.79%
10	TC 1:1 Cd CH : : : :	Total: 38	100%
10.	If yes, which of the following methods were	a) encouraged to raise questions - 09	23.68%
	used?	b) get involved in discussion in class - 29	76.32%
		c) encourage discussion outside class- 00	00%
		d) did not encourage - 00	00%
		Total: 38	100%
11.	How helpful was the teacher in advising?	a) very helpful - 31	81.58%
		b) sometimes helpful - 04	10.53%
		c) not at all helpful - 03	07.89%
		d) did not advise - 00	00%
		Total: 38	100%
12.	The teacher's approach can best be described as	a) always courteous - 30	78.95%
14.	The teacher is approach can best be described as	b) sometimes rude - 02	05.26%
		c) always indifferent - 06	15.79%
		d) cannot say - 00	00%
		Total: 38	
10	T . 1		100%
13.	Internal assessment was	a) always fair - 28	73.69%
		b) sometimes unfair - 02	05.26%
		c) usually unfair - 02	05.26%
		d) sometimes fair - 06	15.79%
_		Total: 38	100%
	TTT - CC - 1 - 1' 1 -1 ' - 1	a) Helps to improve - 29	76.31%
14.	What effect do you think the internal assessment		
14.	What effect do you think the internal assessment will have on your course grade?	b) discouraging - 00	00%

		d) sometimes effective- 07	18.43%
		Total: 38	100%
15.	How often did the teacher provide feedback on	a) regularly/ in time - 27	71.06%
	your performance?	b) with helpful comment- 08	21.05%
		c) often/late - 00	00%
		d) without any comments - 03	07.89%
		Total: 38	100%
16.	Were your assignment discussed with you?	a) Yes, Fully - 30	78.95%
		b) Yes, partly - 08	21.05%
		c) not discussed at all - 00	00%
		d) sometimes discussed-00	00%
		Total: 38	100%
17.	Were you provided with a course contributory	a) Yes - 31	81.58%
	lecture too at the beginning?	b) No - 07	18.42%
	If yes, was: it helpful?	a) Yes - 31	81.58%
		b) No - 07	18.42%
		Total: 38	100%
18.	If you have other comments to offer on the course	00	00%
	and suggestions for the teacher you may do so in		
	the space given below or on a separate sheet		

#### Questionnaire No. 3

- 1) It is clear from the above table that majority of the respondents 29 (i.e. 76.32%) are saying the syllabus of each course was adequate.
- 2) It is clear from the above table that majority of the respondents 31 (i.e. 81.58%) are saying that the background for benefiting for the course was adequate.
- 3) It is clear from the above table that majority of the respondents 28 (i.e. 73.68%) are saying that the course was understand to easy.
- 4) It is clear from the above table that majority of the respondents 29 (i.e. 76.32%) are saying that the syllabus was covered in the class 85 to 100%.
- 5) It is clear from the above table that majority of the respondents 28 (i.e. 73.68%) are saying that the library material and facilities for the course are adequate.
- 6) It is clear from the above table that majority of the respondents 29 (i.e. 76.32%) are saying that the material for the prescribed reading were able to get easily.
- 7) It is clear from the above table that majority of the respondents 27 (i.e. 71.06%) are saying that the teacher prepare for the classes will did thoroughly.
- 8) It is clear from the above table that majority of the respondents 28 (i.e. 73.69%) are saying that the teacher able to communicate well was always effective.
- 9) It is clear from the above table that majority of the respondents 27 (i.e. 71.06%) are saying that the teacher encourages student participation in class for mostly yes.
- 10) It is clear from the above table that majority of the respondents 29 (i.e. 76.32%) are saying that the teacher encourages student for get involved in discussion in class.
- 11) It is clear from the above table that majority of the respondents 31 (i.e. 81.58%) are saying that the teacher was very helpful in advising.
- 12) It is clear from the above table that majority of the respondents 30 (i.e. 78.95%) are saying that the teacher approach can be described as always courteous.
- 13) It is clear from the above table that majority of the respondents 28 (i.e. 73.69%) are saying that the internal assessment was always fair.
- 14) It is clear from the above table that majority of the respondents 29 (i.e. 76.31%) are saying that they think the effect of internal assessment will have on their course grade help to improve.
- 15) It is clear from the above table that majority of the respondents 27 (i.e. 71.06%) are saying that the teacher provide feedback on their performance did regularly/ in time.
- 16) It is clear from the above table that majority of the respondents 30 (i.e. 78.95%) are saying that their assignment discussed with them yes fully.
- 17) It is clear from the above table that majority of the respondents 31 (i.e. 81.58%) are saying that at the beginning them provided with a course contributory lecture and that lecture was helpful for them.

.\_\_\_\_


#### Athawale College of Social Work, Station Road, Bhandara Feedback from Students Questionnaire No. 1

#### B.S.W. - IV Sem. 2023-24

Programme: BSW Semester/Term/Year

Department: SOCIAL WORK

Students are required to rate the courses in the following attributes using the 4-point scale shown. The format given is for one course. Do the same for other courses on separate page.



Sr. No.	Parameters	A	В	C	D
		Very Good	Good	Satisfactory	Unsatisfactory
1	Depth of the Course content including project	07	27	03	00
	work if any	(18.92%)	(72.98%)	(08.10%)	
2	Extent of coverage of course	05	28	04	00
	-	(13.51%)	(75.68%)	(10.81%)	
3	Applicability/ relevance to real life situations	04	31	02	00
		(10.82%)	(83.78%)	(05.40%)	
4	Learning value (in terms of knowledge,	03	31	03	00
	concepts, manual, skills, analytical abilities and broadening perspectives)	(08.11%)	(83.78%)	(08.11%)	
5	Clarity and relevance of textual reading material	06 (16.22%)	29 (78.38%)	02 (05.40%)	00
		, , ,		ĺ ,	
6	Relevance of additional source material (Library)	04 (10.81%)	28 (75.67%)	05 (13.52%)	00
7	Extent of effort required by students	05 (13.52%)	29 (78.38%)	03 (08.10%)	00
		, , ,		ĺ ,	
8	Overall rating	06 (16.22%)	27 (72.97%)	04 (10.81%)	00

# Feedback from Analysis Questionnaire N0.1 B.S.W.-IV Sem. 2023-24

- 1) It is clear that the above table that majority of the respondents 27 (i.e. 72.98%) are good from the course content including project work.
- 2) It is clear from the above table that majority of the respondents 28 (i.e. 75.68%) are saying that extent of coverage of course is good.
- 3) It is clear that the above table that majority of the respondents 31 (i.e. 83.78%) students are good about the course applicability/relevance to real life situation.
- 4) It is clear from the above table that majority of the respondents 31 (i.e. 83.78%) are saying that the course learning value is good.
- 5) It is clear from the above table that majority of the respondents 29 (i.e. 78.38%) saying that the course clarity and relevance of textual reading material is good.
- 6) It is clear from the above table that majority of the respondents 28 (i.e. 75.67%) saying that the course relevance of additional source material (Library) is good.
- 7) It is clear from the above table that majority of the respondents 29 (i.e. 78.29%) are saying that the extent of the effort required by student's is good.
- 8) It is clear from the above table that majority of the respondents 27 (i.e. 72.97%) the students saying that the course overall raiding is good.

#### Athawale College of Social Work, Station Road, Bhandara Feedback

Questionnaire No. 2 B.S.W. – IV Sem. 2023-24

Department SOCIAL WORK Semester/Term/Year

Please rate the teacher on the following attributes using the 4-point scale shown.



Sr. No.	Parameters	A Very Good	B Good	C Satisfactory	D Unsatisfactory
1	Knowledge base of the teacher (as perceived by you)	05 (13.51%)	28 (75.68%)	04 (10.81%)	00
2	Communication Skills (in terms of articulation and comprehensibility)	04 (10.82%)	30 (81.08%)	03 (08.10%)	00
3	Sincerity/Commitment of the teacher	04 (10.81%)	28 (75.68%)	05 (13.51%)	00
4	Interest generated by the teacher	06 (16.22%)	28 (75.68%)	03 (08.10%)	00
5	Ability to integrate course material with environment/ other issues, to provide a broader perspective	05 (13.52%)	30 (81.08%)	02 (05.40)	00
6	Ability to integrate content with other courses	04 (10.82%)	30 (81.08%)	03 (08.10%)	00
7	Accessibility of the teacher in and out of the class (includes availability of the teacher to motivate further study and discussion outside class)	05 (13.51%)	28 (75.68%)	04 (10.81%)	00
8	Ability to design quizzes/ Tests/ assignments/ examinations and projects to evaluate students understanding of the course	06 (16.22%)	26 (70.27%)	05 (13.51%)	00
9	Provision of sufficient time for feedback	04 (10.81%)	29 (78.38%)	04 (10.81%)	00
10	Overall rating	05 (13.52%)	29 (78.38%)	03 (08.10%)	00

- 1) It is clear from the above table that majority of the respondents 28 (i.e. 75.68%) are saying that the knowledge base of the teacher is good.
- 2) It is clear from the above table that majority of the respondents 30 (i.e. 81.08%) are saying the communication skills is good.
- 3) It is clear from the above table that majority of the respondents 28 (i.e. 75.68%) are saying that good of the sincerity/ commitment of the teacher.
- 4) It is clear from the above table that majority of the respondents 28 (i.e. 75.68%) are saying that the interest generated by the teacher is good.
- 5) It is clear from the above table that majority of the respondents 30 (i.e. 81.08%) are saying that the ability to integrate course material with environment/ other issues to provide a broader perspective is good.
- 6) It is clear from the above table that majority of the respondents 30 (i.e. 81.08%) are saying that the ability to integrate content with other courses is good.
- 7) It is clear from the above table that majority of the respondents 28 (i.e. 75.68%) are saying that the Accessibility of the teacher in and out of the class is good.
- 8) It is clear from the above table that majority of the respondents 26 (i.e. 70.27%) are saying that the ability to design quizzes/tests / assignment/ examination and project to evaluate students understanding of the course is good.
- 9) It is clear from the above table that majority of the respondents 29 (i.e. 78.38%) are saying that the provision of sufficient time for feedback is good.
- 10) It is clear from the above table that majority of the respondents 29 (i.e. 78.38%) are saying the overall rating is good.

#### Answer Result B.S.W. - IV Sem. 2023-24

# Student's overall Evaluation of the programme and Teaching (To be filled only after, the course results are declared)

Department: Course Teacher: Year

Que. No.	Question	Option & Respondents	Percentage
1.	The syllabus of each course was.	a) adequate - 28	75.68%
		b) inadequate - 03	08.11%
		c) challenging - 06	16.21%
		d) dull - 00	00%
		Total: 37	100%
2.	Background for benefiting for the course was.	a) more than adequate - 05	13.52%
		b) adequate - 29	78.37%
		c) inadequate - 03	08.11%
		d) cannot say - 00	00%
		Total: 37	100%
3.	Was the course easy or difficult to understand?	a) easy - 27	72.98%
		b) manageable - 06	16.21%
		c) difficult - 04	10.81%
		d) very difficult $-00$	00%
		Total: 37	100%
4.	How much of the syllabus was covered in the	a) 85 to 100% - 31	83.78%
••	class?	b) 70 to 85% - 05	13.52%
	Class:	c) 55 to 70% -01	02.70%
		d) less than 55% - 00	00%
		Total: 37	100%
5.	What is your opinion about the library material	a) more than adequate - 07	18.92%
٥.	What is your opinion about the library material and facilities for the course?		18.92% 81.08%
	and facilities for the course?	/ 1	81.08%
		/ 1	
		d) very poor - 00	00%
	m 1	Total: 37	100%
6.	To what extent were you able to get material for	a) Easily - 29	78.38%
	the prescribed reading?	b) with some difficulty- 04	10.81%
		c) not available at all -00	00%
		d) with great difficulty- 04	10.81%
		Total: 37	100%
7.	How well did the teacher prepare for the classes?	a) thoroughly - 30	81.08%
		b) satisfactorily - 07	18.92%
		c) poorly - 00	00%
		d) indifferently $-00$	00%
		Total: 37	100%
8.	How well was the teacher able to communicate?	a) always effective - 28	75.67%
		b) sometimes effective- 05	13.52%
		c) just satisfactorily - 04	10.81%
		d) generally ineffective- 00	00%
		Total: 37	100%
9.	How far the teacher encourages student	a) mostly yes - 25	67.56%
	participation in class?	b) sometimes - 06	16.22%
		c) not at all -00	00%
		d) always - 06	16.22%
		Total: 37	100%
10.	If yes, which of the following methods were	a) encouraged to raise questions - 10	27.02%
10.	used?	b) get involved in discussion in class - 27	72.98%
		c) encourage discussion outside class- 00	00%
		d) did not encourage - 00	00%
		Total: 37	100%
11.	How helpful was the teacher in advising?	a) very helpful - 32	86.48%
11.	from herpful was the teacher in advising?	b) sometimes helpful - 05	13.52%
		c) not at all helpful - 00	
		d) did not advise - 00	00% 00%
		,	
10	Th. 412	Total: 37	100%
12.	The teacher's approach can best be described as	a) always courteous - 30	81.08%
		b) sometimes rude - 03	08.11%
		c) always indifferent - 00	00%
		d) cannot say - 04	10.81%
		Total: 37	100%
13.	Internal assessment was	a) always fair - 29	78.38%
		b) sometimes unfair - 03	08.10%
		c) usually unfair - 00	00%
		d) sometimes fair - 05	13.52%
		Total: 37	100%
14.	What effect do you think the internal assessment	a) Helps to improve - 30	81.08%
			00%
	will have on your course grade?	b) discouraging - 00	00%

		d) sometimes effective- 05	13.52%
		Total: 37	100%
15.	How often did the teacher provide feedback on	a) regularly/ in time - 17	45.95%
	your performance?	b) with helpful comment- 15	40.54%
		c) often/late - 00	00%
		d) without any comments - 05	13.51%
		Total: 37	100%
16.	Were your assignment discussed with you?	a) Yes, Fully - 31	83.78%
		b) Yes, partly - 03	08.11%
		c) not discussed at all - 00	00%
		d) sometimes discussed-03	08.11%
		Total: 37	100%
17.	Were you provided with a course contributory	a) Yes - 32	86.48%
	lecture too at the beginning?	b) No - 05	13.52%
	If yes, was: it helpful?	a) Yes - 32	86.48%
		b) No - 05	13.52%
		Total: 37	100%
18.	If you have other comments to offer on the course	00	00%
	and suggestions for the teacher you may do so in		
	the space given below or on a separate sheet		

#### Ouestionnaire No. 3

- 1) It is clear from the above table that majority of the respondents 28 (i.e. 75.68%) are saying the syllabus of each course was adequate.
- 2) It is clear from the above table that majority of the respondents 29 (i.e. 78.37%) are saying that the background for benefiting for the course was adequate.
- 3) It is clear from the above table that majority of the respondents 27 (i.e. 72.98%) are saying that the course was understand to easy.
- 4) It is clear from the above table that majority of the respondents 31 (i.e. 83.31%) are saying that the syllabus was covered in the class 85 to 100%.
- 5) It is clear from the above table that majority of the respondents 30 (i.e. 81.08%) are saying that the library material and facilities for the course are adequate.
- 6) It is clear from the above table that majority of the respondents 29 (i.e. 78.38%) are saying that the material for the prescribed reading were able to get easily.
- 7) It is clear from the above table that majority of the respondents 30 (i.e. 81.08%) are saying that the teacher prepare for the classes will did thoroughly.
- 8) It is clear from the above table that majority of the respondents 28 (i.e. 75.67%) are saying that the teacher able to communicate well was always effective.
- 9) It is clear from the above table that majority of the respondents 25 (i.e. 67.56%) are saying that the teacher encourages students participation in class for mostly yes.
- 10) It is clear from the above table that majority of the respondents 27 (i.e. 72.98%) are saying that the teacher encourages students for get involved in discussion in class.
- 11) It is clear from the above table that majority of the respondents 32 (i.e. 86.48%) are saying that very helpful.
- 12) It is clear from the above table that majority of the respondents 30 (i.e. 81.08%) are saying that the teacher approach can be described as always courteous.
- 13) It is clear from the above table that majority of the respondents 29 (i.e. 78.38%) are saying that the internal assessment was always fair.
- 14) It is clear from the above table that majority of the respondents 30 (i.e. 81.08%) are saying that they think the effect of internal assessment will have on their course grade help to improve.
- 15) It is clear from the above table that majority of the respondents 17 (i.e. 45.95%) are saying that the teacher provide feedback on their performance did regularly/ in time.
- 16) It is clear from the above table that majority of the respondents 31 (i.e. 83.78%) are saying that their assignment discussed with them yes fully.
- 17) It is clear from the above table that majority of the respondents 32 (i.e. 86.48%) are saying that at the beginning them provided with a course contributory lecture and that lecture was helpful for them.

-----

#### Athawale College of Social Work, Station Road, Bhandara Feedback from Students Questionnaire No. 1

#### B.S.W. - VI Sem. 2023-24

Programme: BSW Semester/Term/Year

Department: SOCIAL WORK

Students are required to rate the courses in the following attributes using the 4-point scale shown. The format given is for one course. Do the same for other courses on separate page.



Sr. No.	Parameters	A	В	С	D
		Very Good	Good	Satisfactory	Unsatisfactory
1	Depth of the Course content including project	06	25	03	00
	work if any	(17.65%)	(73.53%)	(08.82%)	
2	Extent of coverage of course	07	23	04	00
		(20.58%)	(67.65%)	(11.77%)	
3	Applicability/ relevance to real life situations	05	27	02	00
		(14.70%)	(79.42%)	(05.88%)	
4	Learning value (in terms of knowledge,	04	26	04	00
	concepts, manual, skills, analytical abilities and broadening perspectives)	(11.76%)	(76.48%)	(11.76%)	
5	Clarity and relevance of textual reading	06	25	03	00
	material	(17.64%)	(73.53%)	(08.83%)	
6	Relevance of additional source material	04	25	05	00
	(Library)	(11.76%)	(73.53%)	(14.71%)	
7	Extent of effort required by students	07	22	05	00
		(20.58%)	(64.71%)	(14.71%)	
8	Overall rating	05	25	04	00
	-	(14.71%)	(73.53%)	(11.76%)	

#### Feedback from Analysis

#### Questionnaire N0.1

#### B.S.W.-VI Sem. 2023-2024

- 1) It is clear that the above table that majority of the respondents 25 (i.e. 73.53%) are saying that good from the course content including project work.
- 2) It is clear from the above table that majority of the respondents 23 (i.e. 67.65%) are saying that extent of coverage of course is good.
- 3) It is clear from the above table that majority of the respondents 27 (i.e. 79.42%) students are good about the course applicability/ relevance to real life situation.
- 4) It is clear from the above table that majority of the respondents 26 (i.e. 76.48%) are saying that the course learning value is good.
- 5) It is clear from the above table that majority of the respondents 25 (i.e. 73.53%) saying that the course clarity and relevance of textual reading material is good.
- 6) It is clear from the above table that majority of the respondents 25 (i.e. 73.53%) saying that the course relevance of additional source material (Library) is good.
- 7) It is clear from the above table that majority of the respondents 22 (i.e. 64.71%) are saying that the extent of the effort required by student's is good.
- 8) It is clear from the above table that majority of the respondents 25 (i.e. 73.53%) the students saying that the course overall rating is good.

### Athawale College of Social Work, Station Road, Bhandara Feedback

Questionnaire No. 2 B.S.W. – VI Sem. 2023-24

Department SOCIAL WORK

Semester/Term/Year

Please rate the teacher on the following attributes using the 4-point scale shown.



Sr. No.	Parameters	A	В	C	D
		Very Good	Good	Satisfactory	Unsatisfactory
1	Knowledge base of the teacher (as perceived by you)	05 (14.71%)	26 (76.47%)	03 (08.82%)	00
2	Communication Skills (in terms of articulation and comprehensibility)	06 (17.64%)	25 (73.53%)	03 (08.83%)	00
3	Sincerity/Commitment of the teacher	04 (11.76%)	28 (82.36%)	02 (05.88%)	00
4	Interest generated by the teacher	03 (08.82%)	27 (79.42%)	04 (11.76%)	00
5	Ability to integrate course material with environment/ other issues, to provide a broader perspective	05 (14.70%)	27 (79.42%)	02 (05.88)	00
6	Ability to integrate content with other courses	04 (11.76%)	27 (79.42%)	03 (08.82%)	00
7	Accessibility of the teacher in and out of the class (includes availability of the teacher to motivate further study and discussion outside class)	06 (17.65%)	24 (70.58%)	04 (11.77%)	00
8	Ability to design quizzes/ Tests/ assignments/ examinations and projects to evaluate students understanding of the course	04 (11.76%)	27 (79.42%)	03 (08.82%)	00
9	Provision of sufficient time for feedback	05 (14.71%)	25 (73.53%)	04 (11.76%)	00
10	Overall rating	05 (14.70%)	26 (76.48%)	03 (08.82%)	00

- 1) It is clear from the above table that majority of the respondents 26 (i.e. 76.47%) are saying that the knowledge base of the teacher is good.
- 2) It is clear from the above table that majority of the respondents 25 (i.e. 73.53%) are saying the communication skills is good.
- 3) It is clear from the above table that majority of the respondents 28 (i.e. 82.36%) are saying that the sincerity/commitment of the teacher is good.
- 4) It is clear from the above table that majority of the respondents 27 (i.e. 79.42%) are saying that the interest generated by the teacher is good.
- 5) It is clear from the above table that majority of the respondents 27 (i.e. 79.42%) are saying that the ability to integrate course material with environment/ other issues to provide a broader perspective is good.
- 6) It is clear from the above table that majority of the respondents 27 (i.e. 79.42%) are saying that the ability to integrate content with other courses is good.
- 7) It is clear from the above table that majority of the respondents 24 (i.e. 70.58%) are saying that the accessibility of the teacher in and out of the class is good.
- 8) It is clear from the above table that majority of the respondents 27 (i.e. 79.42%) are saying that the ability to design quizzes/tests / assignment/ examination and project to evaluate students understanding of the course is good.
- 9) It is clear from the above table that majority of the respondents 25 (i.e. 73.53%) are saying that the provision of sufficient time for feedback is good.
- 10) It is clear from the above table that majority of the respondents 25 (i.e. 76.48%) are saying the overall rating is good.

#### Answer Result B.S.W. - VI Sem. 2023-24

#### Student's overall Evaluation of the programme and Teaching

(To be filled only after, the course results are declared)

Department: BSW Course

Year

Que. No.	Question	Option & Respondents	Percentage
1.	The syllabus of each course was.	a) adequate - 28	82.36%
		b) inadequate - 03	08.82%
		c) challenging - 03	08.82%
		d) dull - 00	00%
		Total: 34	100%
2.	Background for benefiting for the course was.	a) more than adequate - 03	08.82%
		b) adequate - 29	85.29%
		c) inadequate - 00	00%
		d) cannot say - 02	08.89%
		Total: 34	100%
	W		
3.	Was the course easy or difficult to understand?	a) easy - 24	70.59%
		b) manageable - 07	20.59%
		c) difficult - 03	08.82%
		d) very difficult $-00$	00%
		Total: 34	100%
4.	How much of the syllabus was covered in the	a) 85 to 100% - 28	82.36%
	class?	b) 70 to 85% - 04	11.76%
	Citabo.	c) 55 to 70% - 02	08.88%
		d) less than 55% - 00	
			00%
		Total: 34	100%
5.	What is your opinion about the library material	a) more than adequate - 05	14.71%
	and facilities for the course?	b) adequate - 24	70.58%
		c) inadequate - 03	08.81%
		d) very poor - 02	05.88%
		Total: 34	100%
6.	To what extent were you able to get material for	a) Easily - 29	85.29%
0.			
	the prescribed reading?	b) with some difficulty- 02	05.88%
		c) not available at all - 00	00%
		d) with great difficulty- 03	08.83%
		Total: 34	100%
7.	How well did the teacher prepare for the classes?	a) thoroughly - 28	82.36%
,.	Trow well did the teacher prepare for the classes.	b) satisfactorily - 03	08.82%
			08.82%
		7 1 2	
		d) indifferently -00	00%
		Total: 34	100%
8.	How well was the teacher able to communicate?	a) always effective - 27	79.42%
		b) sometimes effective- 04	11.76%
		c) just satisfactorily - 03	08.82%
		d) generally ineffective- 00	00%
		Total: 34	100%
0	II f 4h - 4h		
9.	How far the teacher encourages student	a) mostly yes - 30	88.34%
	participation in class?	b) sometimes - 02	05.88%
		c) not at all -00	00%
		d) always - 02	05.88%
		Total: 34	100%
10.	If yes, which of the following methods were	a) encouraged to raise questions - 22	64.70%
	used?	b) get involved in discussion in class - 12	35.30%
	4554.	c) encourage discussion outside class- 00	00%
		d) did not encourage - 00	00%
		,	
		Total: 34	100%
11.	How helpful was the teacher in advising?	a) very helpful - 28	82.36%
		b) sometimes helpful - 06	17.64%
		c) not at all helpful - 00	00%
		d) did not advise - 00	00%
		Total: 34	100%
12.	The teacher's approach can best be described as	a) always courteous - 27	79.42%
12.	approach can oest be described as	b) sometimes rude - 03	08.82%
		c) always indifferent - 04	11.76%
		d) cannot say - 00	00%
		Total: 34	100%
13.	Internal assessment was	a) always fair - 26	76.47%
		b) sometimes unfair - 02	05.88%
		c) usually unfair - 02	05.88%
		d) sometimes fair - 04	11.77%
		Total: 34	100%
14.	What effect do you think the internal assessment	a) Helps to improve - 28	82.36%
	will have on your course grade?	b) discouraging - 02	05.88%
	1	c) no special effect - 01	02.94%
		d) sometimes effective- 03	08.82%

		Total: 34	100%
15.	How often did the teacher provide feedback on	a) regularly/ in time - 26	76.47%
	your performance?	b) with helpful comment- 04	11.77%
		c) often/late - 02	05.88%
		d) without any comments - 02	05.88%
		Total: 34	100%
16.	Were your assignment discussed with you?	a) Yes, Fully - 27	79.42%
		b) Yes, partly - 03	08.82%
		c) not discussed at all - 00	00%
		d) sometimes discussed-04	11.76%
		Total: 34	100%
17.	Were you provided with a course contributory	a) Yes - 28	82.36%
	lecture too at the beginning?	b) No - 06	17.64%
	If yes, was: it helpful?	a) Yes - 28	82.36%
		b) No - 06	17.64%
		Total: 34	100%
18.	If you have other comments to offer on the course	00	00%
	and suggestions for the teacher you may do so in		
	the space given below or on a separate sheet		

#### Questionnaire No. 3

- 1) It is clear from the above table that majority of the respondents 28 (i.e. 82.33%) are saying that the syllabus of each course was adequate.
- 2) It is clear from the above table that majority of the respondents there are 29 (i.e. 85.29%) are saying that the background for benefiting for the course was adequate.
- 3) It is clear from the above table that majority of the respondents 24 (i.e. 70.59%) are saying that the course was understand to easy.
- 4) It is clear from the above table that majority of the respondents 28 (i.e. 82.33%) are saying that the syllabus was covered in the class 85 to 100%.
- 5) It is clear from the above table that majority of the respondents 24 (i.e. 70.58%) are saying than the library material and facilities for the course are more than adequate.
- 6) It is clear from the above table that majority of the respondents 29 (i.e. 85.29%) are saying that the material for the prescribed reading were able to get easily.
- 7) It is clear from the above table that majority of the respondents 28 (i.e. 82.36%) are saying that the teacher prepare for the classes will did thoroughly.
- 8) It is clear from the above table that majority of the respondents 27 (i.e. 79.42%) are saying that the teacher able to communicate well was always effective.
- 9) It is clear from the above table that majority of the respondents 30 (i.e. 88.34%) are saying that the teacher encourages students participation in class for mostly yes.
- 10) It is clear from the above table that majority of the respondents 22 (i.e. 64.70%) are saying that the teacher encourages students for get involved in discussion in class method were used.
- 11) It is clear from the above table that majority of the respondents 28 (i.e. 82.36%) are saying that the teacher was very helpful in advising.
- 12) It is clear from the above table that majority of the respondents 27 (i.e. 79.42%) are saying that the teacher approach can be described as always courteous.
- 13) It is clear from the above table that majority of the respondents 26 (i.e. 76.47%) are saying that the internal assessment was always fair.
- 14) It is clear from the above table that majority of the respondents 28 (i.e. 82.36%) students saying that they think the effect of internal assessment will have on their course grade help to improve.
- It is clear from the above table that majority of the respondents 26 (i.e. 76.47%) are saying that the teacher provide feedback on their performance did regularly/ in time.
- It is clear from the above table that majority of the respondents 27 (i.e. 79.42%) are saying that their assignment discussed with them yes fully.
- 17) It is clear from the above table that majority of the respondents 28 (i.e. 82.36%) are saying that at the beginning them provided with a course contributory lecture and that lecture was helpful for them.

-----


#### Athawale College of Social Work, Station Road, Bhandara Feedback from Students Ouestionnaire No. 1

M.S.W. - II Sem. 2023-24

Programme: MSW Semester/Term/Year

Department:SOCIAL WORK

Students are required to rate the courses in the following attributes using the 4-point scale shown. The format given is for one course. Do the same for other courses on separate page.



Sr. No.	Parameters	A	В	C	D
		Very Good	Good	Satisfactory	Unsatisfactory
1	Depth of the Course content including project	07	24	03	00
	work if any	(20.59%)	(70.59%)	(08.82%)	
2	Extent of coverage of course	05	27	02	00
	-	(14.70%)	(79.42%)	(05.88%)	
3	Applicability/ relevance to real life situations	04	26	04	00
		(11.76%)	(76.48%)	(11.76%)	
4	Learning value (in terms of knowledge,	06	26	02	00
	concepts, manual, skills, analytical abilities and broadening perspectives)	(17.64%)	(76.48%)	(05.88%)	
5	Clarity and relevance of textual reading	06	25	03	00
	material	(17.65%)	(73.53%)	(08.82%)	
6	Relevance of additional source material	05	27	02	00
	(Library)	(14.70%)	(79.42%)	(05.88%)	
7	Extent of effort required by students	04	27	03	00
		(11.77%)	(79.41%)	(08.82%)	
8	Overall rating	03	28	03	00
		(08.82%)	(82.36%)	(08.82%)	

## Feedback from Analysis Questionnaire N0.1

#### M.S.W.-II Sem. 2023-24


- 1) It is clear from the above table that majority of the respondents 24 (i.e. 70.59%) are saying good from the course content including project work.
- 2) It is clear from the above table that majority of the respondents 27 (i.e. 79.42%) are saying that extent of coverage of course in college is very good.
- 3) It is clear from the above table that majority of the respondents 26 (i.e. 76.48%) students are good about the course applicability/ relevance to real life situation.
- 4) It is clear from the above table that majority of the respondents 26 (i.e. 76.48%) are saying that the course of learning value is good.
- 5) It is clear from the above table that majority of the respondents 25 (i.e. 73.53%) are saying that the course clarity and relevance of textual reading material is good.
- 6) It is clear from the above table that majority of the respondents 27 (i.e. 79.42%) saying that the course relevance of additional source material (Library) is good.
- 7) It is clear from the above table that majority of the respondents 27 (i.e. 79.41%) are saying that the extent of the effort required by student's is good.
- 8) It is clear from the above table that majority of the respondents 28 (i.e. 82.36%) the students saying that the course overall rating is good.

#### M.S.W. - II Sem. 2023-24

Department SOCIAL WORK Semester/Term/Year

:

Please rate the teacher on the following attributes using the 4-point scale shown.



Sr. No.	Parameters	A Very Good	B Good	C Satisfactory	D Unsatisfactory
1	Knowledge base of the teacher (as perceived by you)	06 (17.64%)	27 (79.42%)	01 (02.94%)	00
2	Communication Skills (in terms of articulation and comprehensibility)	05 (14.70%)	26 (76.48%)	03 (08.82%)	00
3	Sincerity/Commitment of the teacher	05 (14.70%)	27 (79.42%)	02 (05.88%)	00
4	Interest generated by the teacher	04 (11.76%)	26 (76.48%)	04 (11.76%)	00
5	Ability to integrate course material with environment/ other issues, to provide a broader perspective	04 (11.77%)	25 (73.52%)	05 (14.71)	00
6	Ability to integrate content with other courses	03 (08.82%)	27 (79.42%)	04 (11.76%)	00
7	Accessibility of the teacher in and out of the class (includes availability of the teacher to motivate further study and discussion outside class)	05 (14.70%)	26 (76.48%)	03 (08.82%)	00
8	Ability to design quizzes/ Tests/ assignments/ examinations and projects to evaluate students understanding of the course	03 (08.82%)	27 (79.42%)	04 (11.76%)	00
9	Provision of sufficient time for feedback	04 (11.77%)	25 (73.53%)	05 (14.70%)	00
10	Overall rating	05 (14.70%)	26 (76.48%)	03 (08.82%)	00

- 1) It is clear from the above table that majority of the respondents 27 (i.e. 79.42%) are saying that the knowledge base of the teacher is good.
- 2) It is clear from the above table that majority of the respondents 26 (i.e. 76.48%) are saying the communication skills is good.
- 3) It is clear from the above table that majority of the respondents 27 (i.e. 79.42%) are saying that the sincerity/ commitment of the teacher is good.
- 4) It is clear from the above table that majority of the respondents 26 (i.e. 76.48%) are saying that the interest generated by the teacher is good and good.
- 5) It is clear from the above table that majority of the respondents 25 (i.e. 73.52%) are saying that the ability to integrate course material with environment/ other issues to provide a broader perspective is good.
- 6) It is clear from the above table that majority of the respondents 27 (i.e. 79.42%) are saying that the ability to integrate content with other courses is good.
- 7) It is clear from the above table that majority of the respondents 26 (i.e. 76.48%) are saying that the accessibility of the teacher in and out of the class is good.
- 8) It is clear from the above table that majority of the respondents 27 (i.e. 79.42%) are saying that the ability to design quizzes/tests / assignment/ examination and project to evaluate students understanding of the course is good.
- 9) It is clear from the above table that majority of the respondents 25 (i.e. 73.53%) are saying that the provision of sufficient time for feedback is good.
- 10) It is clear from the above table that majority of the respondents 26 (i.e. 76.48%) are saying the overall rating is good.

#### Answer Result M.S.W. – II Sem. 2023-24

# **Student's overall Evaluation of the programme and Teaching** (To be filled only after, the course results are declared)

Department: SOCIAL WORK Course

Year

Que. No.	Question	Option & Respondents	Percentage
1.	The syllabus of each course was.	a) adequate - 27	89.42%
		b) inadequate - 03	08.82%
		c) challenging - 04	11.76%
		d) dull - 00	00%
		Total: 34	100%
2.	Background for benefiting for the course was.	a) more than adequate -03	08.82%
		b) adequate - 28	82.36%
		c) inadequate - 02	05.88%
		d) cannot say - 01	02.94%
		Total: 34	100%
3.	Was the course easy or difficult to understand?	a) easy - 26	76.48%
		b) manageable - 06	17.64%
		c) difficult - 02	05.88%
		d) very difficult -00	00%
		Total: 34	100%
4.	How much of the syllabus was covered in the	a) 85 to 100% - 25	73.53%
	class?	b) 70 to 85% - 04	11.77%
		c) 55 to 70% - 03	08.82%
		d) less than 55% - 02	05.88%
		Total: 34	100%
5.	What is your opinion about the library material	a) more than adequate - 05	14.70%
	and facilities for the course?	b) adequate - 27	79.42%
		c) inadequate - 02	05.88%
		d) very poor - 00	00%
		Total: 34	100%
6.	To what extent were you able to get material for	a) Easily - 29	85.29%
	the prescribed reading?	b) with some difficulty- 04	11.77%
		c) not available at all -00	00%
		d) with great difficulty- 01	02.94%
		Total: 34	100%
7.	How well did the teacher prepare for the classes?	a) thoroughly - 28	82.36%
		b) satisfactorily - 03	08.82%
		c) poorly - 03	08.82%
		d) indifferently - 00	00%
		Total: 34	100%
8.	How well was the teacher able to communicate?	a) always effective - 27	79.41%
		b) sometimes effective- 04	11.77%
		c) just satisfactorily - 02	05.88%
		d) generally ineffective-01	02.94%
		Total: 34	100%
9.	How far the teacher encourages student	a) mostly yes - 26	76.47%
	participation in class?	b) sometimes - 02	05.88%
		c) not at all - 02	05.88%
		d) always - 04	11.77%
		Total: 34	100%
10.	If yes, which of the following methods were	a) encouraged to raise questions - 11	32.35%
	used?	b) get involved in discussion in class - 23	67.65%
		c) encourage discussion outside class- 00	00%
		d) did not encourage - 00	00%
		Total: 34	100%
11.	How helpful was the teacher in advising?	a) very helpful - 27	79.41%
		b) sometimes helpful - 03	08.82%
		c) not at all helpful - 04	11.77%
		d) did not advise - 00	00.00%
		Total: 34	100%
12.	The teacher's approach can best be described as	a) always courteous - 28	82.35%
		b) sometimes rude - 02	05.88%
		c) always indifferent - 04	11.77%
		d) cannot say - 00	00%
		Total: 34	100%
13.	Internal assessment was	a) always fair - 26	76.48%
		b) sometimes unfair - 03	08.82%
		c) usually unfair - 00	00%
		d) sometimes fair - 05	14.70%
		Total: 34	100%
14.	What effect do you think the internal assessment	a) Helps to improve - 27	79.41%
	will have on your course grade?	b) discouraging - 04	11.77%
	will have on jour course grade.		

		d) sometimes effective- 02	05.88%
		Total: 34	100%
15.	How often did the teacher provide feedback on	a) regularly/ in time - 28	82.36%
	your performance?	b) with helpful comment- 03	08.82%
		c) often/late - 00	00%
		d) without any comments – 03	08.82%
		Total: 34	100%
16.	Were your assignment discussed with you?	a) Yes, Fully - 26	76.48%
		b) Yes, partly - 04	11.76%
		c) not discussed at all - 00	00%
		d) sometimes discussed-04	11.76%
		Total: 34	100%
17.	Were you provided with a course contributory	a) Yes - 30	88.24%
	lecture too at the beginning?	b) No - 04	11.76%
	If yes, was: it helpful?	a) Yes - 30	88.24%
		b) No - 04	11.76%
		Total: 34	100%
18.	If you have other comments to offer on the course	00	00%
	and suggestions for the teacher you may do so in		
	the space given below or on a separate sheet		

#### Questionnaire No. 3

- 1) It is clear from the above table that majority of the respondents 27 (i.e. 79.42%) are saying that the syllabus of each course was adequate.
- 2) It is clear from the above table that majority of the respondents 28 (i.e. 82.36%) are saying that the background for benefiting for the course was adequate.
- 3) It is clear from the above table that majority of the respondents 26 (i.e. 76.48%) are saying that the course was understand to easy.
- 4) It is clear from the above table that majority of the respondents 25 (i.e. 73.53%) are saying that the syllabus was covered in the class 85 to 100%.
- 5) It is clear from the above table that majority of the respondents 27 (i.e. 89.42%) are saying than the library material and facilities for the course are adequate.
- 6) It is clear from the above table that majority of the respondents 29 (i.e. 85.29%) are saying that the material for the prescribed reading easily.
- 7) It is clear from the above table that majority of the respondents 28 (i.e. 82.36%) are saying that the teacher prepare for the classes will did thoroughly.
- 8) It is clear from the above table that majority of the respondents 27 (i.e. 79.41%) are saying that the teacher able to communicate well was always effective.
- 9) It is clear from the above table that majority of the respondents 26 (i.e. 76.47%) are saying that the teacher encourages students participation in class for mostly yes.
- 10) It is clear from the above table that majority of the respondents 23 (i.e. 67.65%) are saying that the teacher encourages students for get involved in discussion in class.
- 11) It is clear from the above table that majority of the respondents 27 (i.e. 79.41%) are saying that the teacher was very helpful in advising.
- 12) It is clear from the above table that majority of the respondents 28 (i.e. 82.35%) are saying that the teacher approach can be described as always courteous and sometimes rude.
- 13) It is clear from the above table that majority of the respondents 26 (i.e. 76.48%) are saying that the internal assessment was always fair.
- 14) It is clear from the above table that majority of the respondents 27 (i.e. 79.41%) students saying that they think the effect of internal assessment will have on their course grade helps to improve.
- 15) It is clear from the above table that majority of the respondents 28 (i.e. 82.36%) are saying that the teacher provide feedback on their performance did regularly/ in time.
- It is clear from the above table that majority of the respondents 26 (i.e. 76.48%) are saying that their assignment discussed with them yes fully.
- 17) It is clear from the above table that majority of the respondents 30 (i.e. 88.24%) are saying that at the beginning them provided with a course contributory lecture and that lecture was helpful for them.s

-----

#### Athawale College of Social Work, Station Road, Bhandara Feedback from Students Ouestionnaire No. 1

#### M.S.W. - IV Sem. 2023-24

Programme: MSW Semester/Term/Year

Department: SOCIAL WORK

Students are required to rate the courses in the following attributes using the 4-point scale shown. The format given is for one course. Do the same for other courses on separate page.



Sr. No.	Parameters	A	В	C	D
		Very Good	Good	Satisfactory	Unsatisfactory
1	Depth of the Course content including project	07	25	05	00
	work if any	(18.92%)	(67.56%)	(13.52%)	
2	Extent of coverage of course	04	29	04	00
	, and the second	(10.81%)	(78.38%)	(10.81%)	
3	Applicability/ relevance to real life situations	03	29	05	00
		(08.10%)	(78.38%)	(13.52%)	
4	Learning value (in terms of knowledge,	02	30	05	00
	concepts, manual, skills, analytical abilities and broadening perspectives)	(05.40%)	(81.08%)	(13.52%)	
5	Clarity and relevance of textual reading	05	29	03	00
	material	(13.52%)	(78.38%)	(08.10%)	
6	Relevance of additional source material	07	28	02	00
	(Library)	(18.92%)	(75.68%)	(05.40%)	
7	Extent of effort required by students	03	31	03	00
		(08.11%)	(83.79%)	(08.10%)	
8	Overall rating	02	31	04	00
		(05.40%)	(83.78%)	(10.82%)	

# Feedback from Analysis Questionnaire N0.1

- M.S.W.-IV Sem. 2023-24

  1) It is clear that the above table that majority of the respondents 25 (i.e. 67.56%) are good from the course content including project work.
- 2) It is clear from the above table that majority of the respondents 29 (i.e. 78.38%) are good for extent of coverage of course in college.
- 3) It is clear from the above table that majority of the respondents 29 (i.e. 78.38%) students are good about the course applicability/ relevance to real life situation.
- 4) It is clear from the above table that majority of the respondents 30 (i.e. 81.08%) are saying that the course learning value is good.
- 5) It is clear from the above table that majority of the respondents 29 (i.e. 78.38%) are saying that the course clarity and relevance of textual reading material is good.
- 6) It is clear from the above table that majority of the respondents 28 (i.e. 75.68%) saying that the course relevance of additional source material (Library) is good.
- 7) It is clear from the above table that majority of the respondents 31 (i.e. 83.79%) are saying that the extent of the effort required by student's is good.
- 8) It is clear from the above table that majority of the respondents 31 (i.e. 83.78%) the students saying that the course overall rating is good.

### Athawale College of Social Work, Station Road, Bhandara Feedback

Questionnaire No. 2 M.S.W. – IV Sem. 2023-24

Department SOCIAL WORK Semester/Term/Year

:

Please rate the teacher on the following attributes using the 4-point scale shown.



Sr. No.	Parameters	A	В	С	D
		Very Good	Good	Satisfactory	Unsatisfactory
1	Knowledge base of the teacher (as perceived by you)	03 (08.10%)	29 (78.38%)	05 (13.52%)	00
2	Communication Skills (in terms of articulation and comprehensibility)	04 (10.81%)	27 (72.98%)	06 (16.21%)	00
3	Sincerity/Commitment of the teacher	03 (08.11%)	31 (83.78%)	03 (08.11%)	00
4	Interest generated by the teacher	09 (24.32%)	26 (70.28%)	02 (05.40%)	00
5	Ability to integrate course material with environment/ other issues, to provide a broader perspective	08 (21.62%)	27 (72.98%)	02 (05.40)	00
6	Ability to integrate content with other courses	03 (08.10%)	30 (81.08%)	04 (10.82%)	00
7	Accessibility of the teacher in and out of the class (includes availability of the teacher to motivate further study and discussion outside class)	02 (05.40%)	31 (83.78%)	04 (10.82%)	00
8	Ability to design quizzes/ Tests/ assignments/ examinations and projects to evaluate students understanding of the course	04 (10.81%)	29 (78.38%)	04 (10.81%)	00
9	Provision of sufficient time for feedback	02 (05.40%)	30 (81.08%)	05 (13.52%)	00
10	Overall rating	02 (05.40%)	30 (81.08%)	05 (13.52%)	00

- 1) It is clear from the above table that majority of the respondents 29 (i.e. 78.38%) are saying that the knowledge base of the teacher is good.
- 2) It is clear from the above table that majority of the respondents 27 (i.e. 72.98%) are saying the communication skills is good.
- 3) It is clear from the above table that majority of the respondents 31 (i.e. 83.78%) are saying that the sincerity/ commitment of the teacher is good.
- 4) It is clear from the above table that majority of the respondents 26 (i.e. 70.28%) are saying that the interest generated by the teacher is good.
- 5) It is clear from the above table that majority of the respondents 27 (i.e. 72.98%) are saying that the ability to integrate course material with environment/ other issues to provide a broader perspective is good.
- 6) It is clear from the above table that majority of the respondents 30 (i.e. 81.08%) are saying that the ability to integrate content with other courses is good.
- 7) It is clear from the above table that majority of the respondents 31 (i.e. 83.78%) are saying that the accessibility of the teacher in and out of the class is good.
- 8) It is clear from the above table that majority of the respondents 29 (i.e. 78.38%) are saying that the ability to design quizzes/tests / assignment/ examination and project to evaluate students understanding of the course is good.
- 9) It is clear from the above table that majority of the respondents 30 (i.e. 81.08%) are saying that the provision of sufficient time for feedback is good.
- 10) It is clear from the above table that majority of the respondents 30 (i.e. 81.08%) are saying the overall rating is good.

#### Answer Result M.S.W. - IV Sem. 2023-24

# **Student's overall Evaluation of the programme and Teaching** (To be filled only after, the course results are declared)

Department: SOCIAL WORK Course MSW

Year

Que. No.	Question The cylichus of each course was	Option & Respondents	Percentage
1.	The syllabus of each course was.	a) adequate - 27	72.97%
		b) inadequate - 02	05.40%
		c) challenging - 08	21.63%
		d) dull - 00	00%
		Total: 37	100%
2.	Background for benefiting for the course was.	a) more than adequate -05	13.52%
		b) adequate - 29	78.38%
		c) inadequate - 00	00%
		d) cannot say - 03	08.10%
		Total: 37	100%
3.	Was the course easy or difficult to understand?	a) easy - 28	75.68%
		b) manageable - 06	16.22%
		c) difficult - 03	08.10%
		d) very difficult $-00$	00%
		Total: 37	100%
4.	How much of the syllabus was covered in the	a) 85 to 100% - 27	72.98%
	class?	b) 70 to 85% - 08	21.62%
		c) 55 to 70% - 02	05.40%
		d) less than 55% - 00	00%
		Total: 37	100%
5.	What is your opinion about the library material	a) more than adequate - 07	18.92%
٥.	and facilities for the course?	b) adequate - 28	75.68%
	and racinges for the course:	c) inadequate - 28	08.10%
		d) very poor - 00	00%
6.	To what extent were very allow and market 1.6	Total: 37 a) Easily - 29	100% 78.38%
0.	To what extent were you able to get material for		
	the prescribed reading?	b) with some difficulty- 04	10.81%
		c) not available at all -00	00%
		d) with great difficulty- 04	10.81%
		Total: 37	100%
7.	How well did the teacher prepare for the classes?	a) thoroughly - 28	75.68%
		b) satisfactorily - 05	13.52%
		c) poorly - 02	05.40%
		d) indifferently - 02	05.40%
		Total: 37	100%
8.	How well was the teacher able to communicate?	a) always effective - 27	72.97%
		b) sometimes effective- 06	16.21%
		c) just satisfactorily - 04	10.82%
		d) generally ineffective- 00	00%
		Total: 37	100%
9.	How far the teacher encourages student	a) mostly yes - 26	70.28%
	participation in class?	b) sometimes - 02	05.40%
		c) not at all -00	00%
		d) always - 09	24.32%
		Total: 37	100%
10.	If yes, which of the following methods were	a) encouraged to raise questions - 27	72.98%
-0.	used?	b) get involved in discussion in class - 07	18.92%
		c) encourage discussion outside class- 03	08.10%
		d) did not encourage - 00	00%
		Total: 37	100%
11.	How helpful was the teacher in advising?	a) very helpful - 28	75.68%
11.	110 w neipiur was the teacher in advising?	b) sometimes helpful - 05	13.51%
		c) not at all helpful - 00	13.51%
		d) did not advise - 04	
			10.81%
10		Total: 37	100%
12.	The teacher's approach can best be described as	a) always courteous - 29	78.38%
		b) sometimes rude - 02	05.40%
		c) always indifferent - 04	10.82%
		d) cannot say - 02	05.40%
		Total: 37	100%
13.	Internal assessment was	a) always fair - 27	72.98%
		b) sometimes unfair - 03	08.10%
		c) usually unfair - 02	05.40%
		d) sometimes fair - 05	13.52%
		Total: 37	100%
14.	What effect do you think the internal assessment	a) Helps to improve - 29	78.38%
	will have on your course grade?	b) discouraging - 00	00%

		d) sometimes effective- 04	10.81%
		Total: 37	100%
15.	How often did the teacher provide feedback on	a) regularly/ in time - 26	70.27%
	your performance?	b) with helpful comment- 05	13.51%
		c) often/late - 02	05.40%
		d) without any comments – 04	10.82%
		Total: 37	100%
16.	Were your assignment discussed with you?	a) Yes, Fully - 27	72.98%
		b) Yes, partly - 02	05.40%
		c) not discussed at all - 03	08.10%
		d) sometimes discussed-05	13.52%
		Total: 37	100%
17.	Were you provided with a course contributory	a) Yes - 30	81.09%
	lecture too at the beginning?	b) No - 07	18.91%
	If yes, was: it helpful?	a) Yes - 30	81.09%
		b) No - 07	18.91%
		Total: 37	100%
18.	If you have other comments to offer on the course	00	00%
	and suggestions for the teacher you may do so in		
	the space given below or on a separate sheet		

#### Ouestionnaire No. 3

- 1) It is clear from the above table that majority of the respondents 27 (i.e. 72.97%) are saying that the syllabus of each course was adequate.
- 2) It is clear from the above table that majority of the respondents there are 29 (i.e. 78.38%) are saying that the background for benefiting for the course was adequate.
- 3) It is clear from the above table that majority of the respondents 28 (i.e. 75.68%) are saying that the course was understand to easy.
- 4) It is clear from the above table that majority of the respondents 27 (i.e. 72.98%) are saying that the syllabus was covered in the class 85 to 100%.
- 5) It is clear from the above table that majority of the respondents 28 (i.e. 75.68%) are saying than the library material and facilities for the course are adequate.
- 6) It is clear from the above table that majority of the respondents 29 (i.e. 78.38%) are saying that the material for the prescribed reading easily.
- 7) It is clear from the above table that majority of the respondents 28 (i.e. 75.68%) are saying that the teacher prepare for the classes will did thoroughly.
- 8) It is clear from the above table that majority of the respondents 27 (i.e. 72.97%) are saying that the teacher able to communicate well was always effective.
- 9) It is clear from the above table that majority of the respondents 26 (i.e. 70.28%) are saying that the teacher encourages students participation in class mostly yes.
- 10) It is clear from the above table that majority of the respondents 27 (i.e. 72.98%) are saying that the teacher encourages students for participation in class get involved in discussion in class.
- 11) It is clear from the above table that majority of the respondents 28 (i.e. 75.68%) are saying that the teacher was very helpful in advising.
- 12) It is clear from the above table that majority of the respondents 29 (i.e. 78.38%) are saying that the teacher approach can be described as always courteous.
- 13) It is clear from the above table that majority of the respondents 27 (i.e. 72.98%) are saying that the internal assessment was always fair.
- 14) It is clear from the above table that majority of the respondents 29 (i.e. 78.38%) students saying that they think the effect of internal assessment will have on their course grade help to improve.
- 15) It is clear from the above table that majority of the respondents 26 (i.e. 70.27%) are saying that the teacher provide feedback on their performance did regularly/ in time.
- 16) It is clear from the above table that majority of the respondents 27 (i.e. 72.98%) are saying that their assignment discussed with them yes fully.
- 17) It is clear from the above table that majority of the respondents 30 (i.e. 81.09%) are saying that at the beginning them provided with a course contributory lecture and that lecture was helpful for them.

-----

# ATHAVALE COLLEGE OF SOCIAL WORK

Station Road BHANDARA- 441904 (M.S.) Phone: (07184)254511

(Recognized by Govt. of Maharashtra & Affiliated to R.T.M. Nagpur University, Approved by U.G.C. Section 2F, New Delhi, NAAC Accredited Grade 'B')

Ref.No.: ACSW/B/feedback Dt.:

#### **Action Taken Feedback Report**

Session: 2023-2024

Athawale College of Social Work, Bhandara, reviewed the feedback report and took necessary actions regarding the teaching staff. A meeting was organized for all teaching staff to discuss the feedback criteria and address areas requiring improvement.

Knowledge Base:

According to the feedback, 80–85% of students rated the teachers' knowledge as "good" or "very good." Based on this, the principal warned the teachers to enhance their subject knowledge.

Communication Skills:

Feedback revealed that 81–86% of students rated the teachers' communication skills as "good" or "very good." The principal urged the teachers to improve their communication skills for better student engagement.

Sincerity and Commitment:

Approximately 83–88% of students rated teachers' sincerity and commitment as "good" or "very good." The principal advised the teachers to strengthen their dedication and commitment to students. Interest Generation in Teaching:

With only 78–83% of students rating teachers' ability to generate interest as "good" or "very good," the principal directed teachers to adopt innovative teaching methods to make lessons more engaging. Integration of Course Material with Broader Perspectives:

About 82–87% of students rated this aspect as "good" or "very good." The principal advised teachers to enhance their ability to integrate course material with environmental or broader societal issues to provide a wider perspective.

Integration of Content with Other Courses:

Feedback showed that 83–88% of students rated this as "good" or "very good." The principal urged teachers to improve their ability to interconnect content with other subjects for a holistic learning experience.

Accessibility:

Around 81–86% of students rated teachers' accessibility in and outside the classroom as "good" or "very good." The principal encouraged teachers to increase their availability to support students more effectively.

**Evaluation Methods:** 

Approximately 82–87% of students rated teachers' ability to design quizzes, assignments, tests, and projects as "good" or "very good." The principal emphasized the importance of improving assessment methods to evaluate students' understanding effectively.

Provision of Feedback Time:

About 83–88% of students noted that the provision of sufficient time for feedback was "good" or "very good." The principal advised teachers to allocate more time for constructive feedback.

### Overall Rating:

Feedback indicated that 82–87% of students rated the overall teaching quality as "good" or "very good." The principal encouraged the teaching staff to strive for better outcomes and work towards enhancing students' educational experiences.

The principal concluded the meeting by emphasizing the importance of continuous improvement to achieve higher student satisfaction and academic success

\_\_\_\_\_